FIGURE 1 Infill remains a very popular neighborhood design trend

% of firms reporting popularity "increasing" minus % reporting "decreasing"; Q3

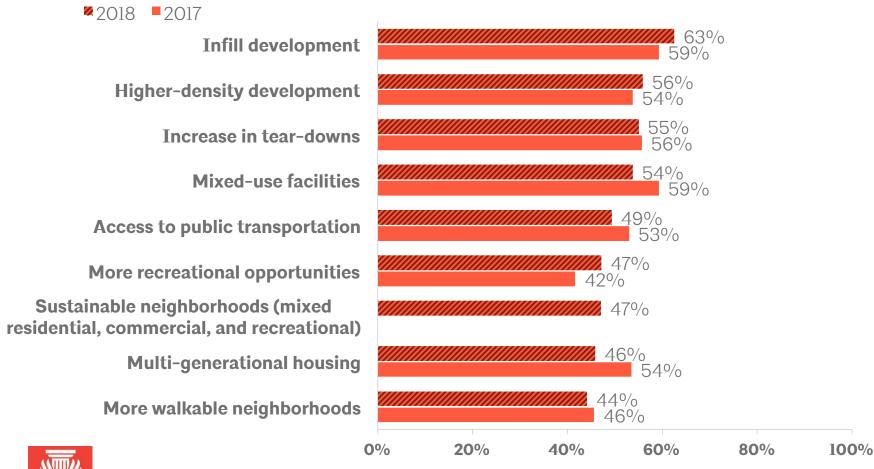




FIGURE 2 Contemporary home styles remain a popular trend as simpler detailing on exteriors strengthen

% of firms reporting popularity of trend "increasing" minus % reporting "decreasing"; Q3

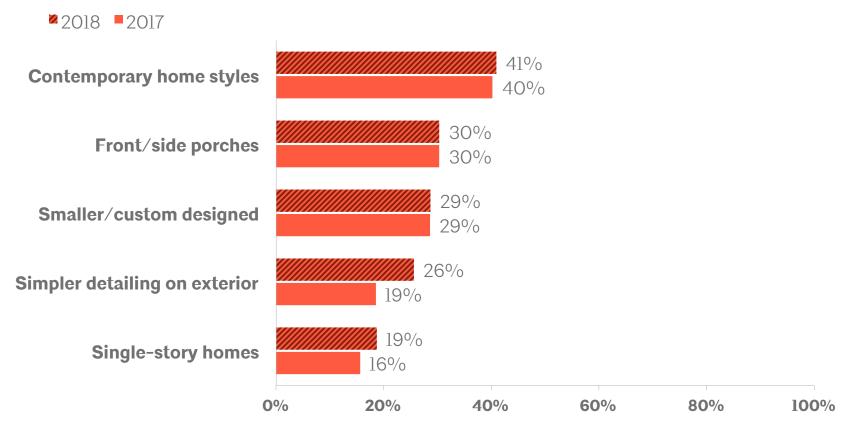




FIGURE 3 Durability/low maintenance remains a popular choice for home exteriors

% of firms reporting popularity of trend "increasing" minus % reporting "decreasing"; Q3

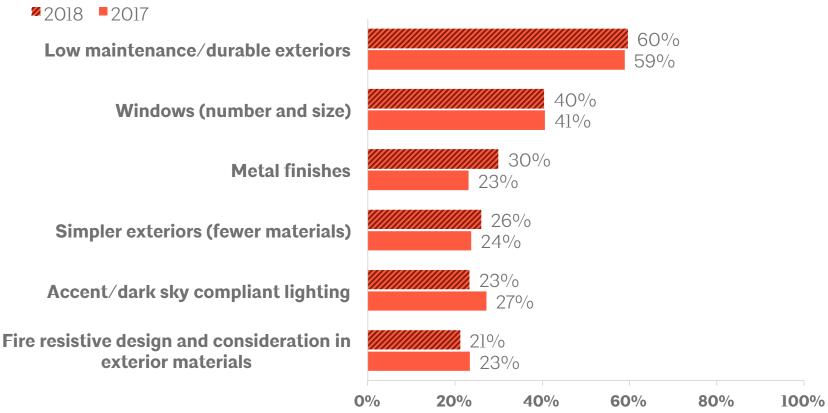




FIGURE 4 Project billings and inquiries remain strong at residential firms in third quarter

Diffusion index: 50 = no change from previous quarter; data is seasonally adjusted





FIGURE 5

Project backlogs at residential architecture firms remain flat for the third quarter

Number of months of project backlogs, averages across all firms; data is not seasonally adjusted

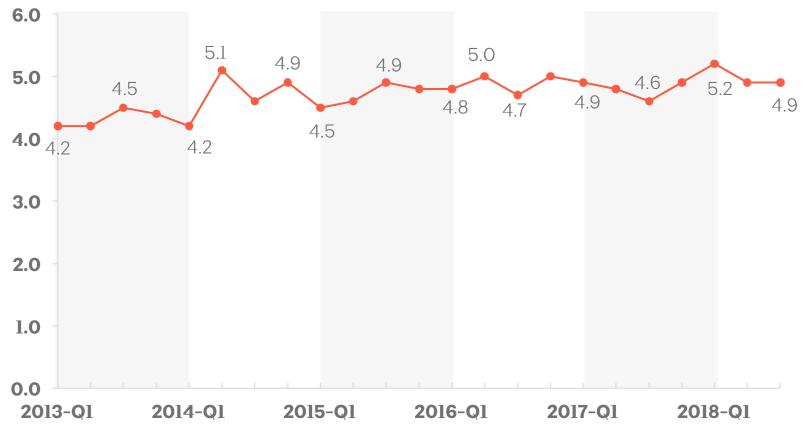




FIGURE 6 Business conditions healthy at residential architecture firms in all regions as Northeast and Midwest regions see increase in growth

Diffusion index for billings: 50 = no change from previous quarter; data is seasonally adjusted

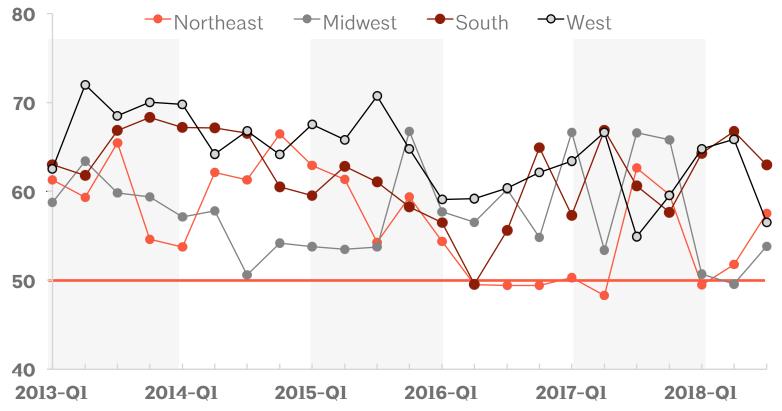




FIGURE 7 Custom/luxury homes continue to have strong growth among new construction sectors

% of respondents reporting sector "improving" minus % reporting "weakening"; Q3

